FL390 SERIES

150W







-40°C / +40°C



CLASS I, DIV 2/Zone 2 - T3C CLASS II & CLASS III, DIV 2 - T5

FEATURES

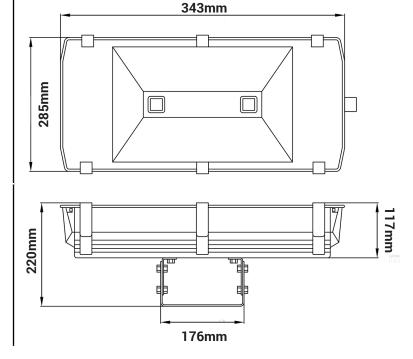
- High Powered LED Flood Light For Various Applications
- 150 Lumen/Watt Output (Rated Values)
- Surface & Pole Mounted Options
- Designed for Industrial Applications
- 5-Year Standard Warranty

When a long life lamp is required, please consider the FL390 series. Customizable options such as lenses, mounting and voltage make our product fit each of our customer's needs. The FL390 is one of the roughest and toughest products in our lineup. The FL390 is customizable to meet all applications.

TECHNICAL SPECIFICATIONS

VOLTAGE	120-277V or 347-480V	
POWER FACTOR	<95%	
LED LUMINOUS EFFICIENCY	150 (LM/W) (RATED)	
MAX LUMEN OUTPUT	16,972LM	
COLOUR TEMPERATURE	5000K STANDARD	
COLOUR RATING INDEX	Ra>70	
LENS	GLASS LEXAN	
PROTECTION	Wet location IP65	
FREQUENCY	50-60 Hz	
LED CHIP	SAMSUNG	
LED DRIVER	MEANWELL	
MAXIMUM INTENSITY ANGLE	120°	
WORK TEMPERATURE	-40°C to +40°C	
WORK HUMIDITY	15% to 95% RH	
CHIP LIFE EXPECTANCY	80000 Hrs	
FIXTURE	Aluminum Alloy Housing	
WEIGHT	13.2KG	
APPROVED	ETL Listed, Tested to CSA & UL Standards DLC Qualified Product	

DIMENSIONS -

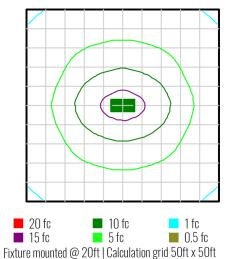


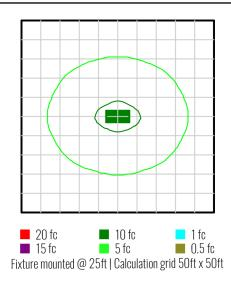
FL390 SERIES

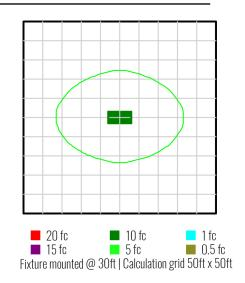
150W



OPTICS







MOUNTING -



HEAVY DUTY BRACKET (BH)





ORDERING INFORMATION -

PROJECT NAME	PROJECT LOCATION	COMMENTS	PREPARED BY

PART NUMBER EXAMPLE: LS-FL390-150W-MV-LX-W7-BS-H0

MODEL	WATTAGE	VOLTAGE	LENS	CABLE	MOUNTING	LOCATION
_	-	_	-	-	-	
LS-FL390	150W	MV 120-277V HV 347-480V		W7 - STANDARD W(X) - CUSTOM	BS - STANDARD BH - HEAVY DUTY BE - SLIPFITTER	H0 - General Area H1 - Hazardous